

# AI 100.012. Accelerometer

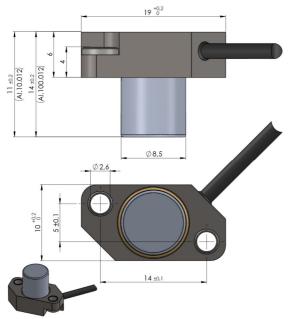


- accelerometer for vibration and roller bearing condition measurements
- heavy duty design for use in harsh environments, such as in contact with cooling liquid
- integral cable for protection against moisture
- PUR cable isolation
- stainless steel / PVC housing

## **Specifications:**

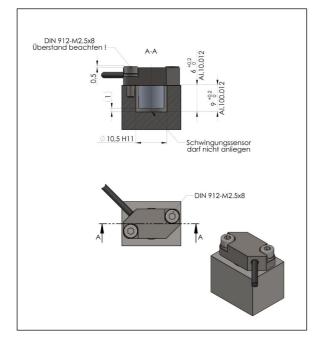
Sensor Type	piezoelectric accelerometer (PZT/Shear)
Sensitivity	100 mV/g +/-10%
Resolution	0,001 g
Acceleration Range	max.50 g
Shock Limit	max 5000 g
Frequency Range	0,5 - 10.000 Hz +/-3 dB
	(5.000 - 50.000 Hz for Bearing Condition)
Resonant Frequency, Mounted	> 25 kHz
Power Requirements	constant current 2 -10 mA; +18 to 28 V DC (ICP™)
Temperature Range	-40+80°C
Housing Material	PVC-C / Stainless Steel
Dimensions	see drawing
Mounting	with 2 M2.5 screws
	fastening torque 0.5 Nm (V2A-screws)
	fastening torque 0.7 Nm (Titanium-screws)
Weight	approx. 12 gramms (excluding cable)
Shipping Weight	approx. 50 gramms (with 3 m cable)
Cable	shielded 2 wire, PUR jacketed,
	wire size 0,09 mm <sup>2</sup>
	outer diameter: approx. 2.7 mm
	white: signal; brown or blue: ground;
	shield isolated from sensor housing
Standard Cable Length	approx. 3 meters: AI100.012.030
	other lengths on request

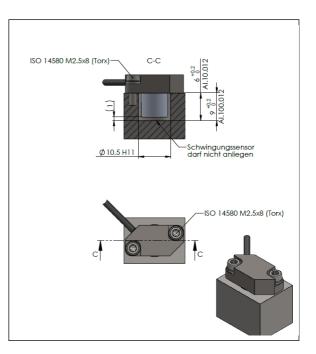
#### **Dimensions:**



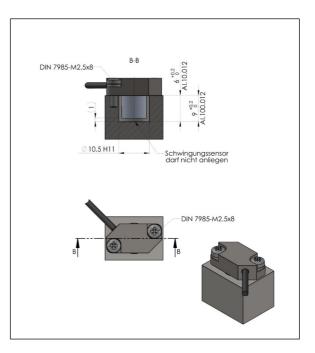
#### **Recommended Mounting Arrangement:** mounting with screws DIN 912-M2.5x8:

(cylindric part of sensor must not touch machine housing) (note height / projection of screw head)





mounting with screws ISO 14580 (Torx) or DIN 7985-M2.5x8: (cylindric part of sensor must not touch machine housing)



#### Cable Colours:

White:SignalBrown or Blue:GroundShield:Open On Sensor Side

### **IBIS GmbH**

Werner-von-Siemens-Str. 21 64319 Pfungstadt **Tel:** (0)6157-949-370 **Fax:** (0)6157-949-100

www.ibis-gmbh.de info@ibis-gmbh.de